

## Crane Aerospace & Electronics

# Power Solutions Interpoint® DC-DC Converters and EMI Filters

## **High Reliability Catalog**



This document contains information within the purview of the Export Administration Regulations (EAR), 15 CFR 730-774. The products in this document have been officially classified as EAR99, no license required.

Crane Aerospace & Electronics
Power Solutions - Interpoint Products
High Reliability Catalog Rev M 2015.11.10
Copyright © 1997 - 2015 Crane Electronics, Inc. All rights reserved.
Interpoint is a trademark of Crane Co.
Crane Aerospace & Electronics is a Crane Co. segment.

All technical information is believed to be accurate, but no responsibility is assumed for errors or omissions.

Crane Electronics, Inc. reserves the right to make changes in products or specifications without notice.

## Table of Contents

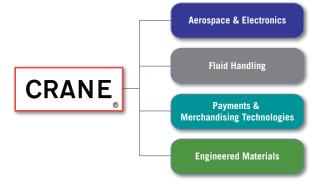
Company Information	1
Power Solutions	2
High Reliability DC-DC Converters and EMI Filters	
DC-DC Converters and EMI Filters Overview	3
High Reliability DC-DC Converters: Selection Chart	4
High Reliability DC-DC Converters: Products	5 - 15
High Reliability EMI Filters: Selection Chart	16
High Reliability EMI Filters: Products	17-20
Screening Tables	
Standard, /ES (non-QML) and 883 (Class H-QML) Element Evaluation	21
Standard, /ES (non-QML) and 883 (Class H-QML) Environmental Screening	22
Standard and /ES (non-QML), HSH Standard and HSH /ES Environmental Screening	23
Locations	24
DC-DC Converters Quality Systems and Certifications	25-26

### **Company Information**

#### Crane Co.

Founded in 1855, Crane Co. is a diversified manufacturer of highly engineered industrial products with a substantial presence in a number of focused markets, with over 11,000 employees at over 150 locations working together across 26 countries. The Company has four business segments: Aerospace & Electronics, Fluid Handling, Payments & Merchandising Technologies, and Engineered Materials. Crane Co. is traded on the New York Stock Exchange (NYSE: CR). For more information, please visit www. craneco.com.





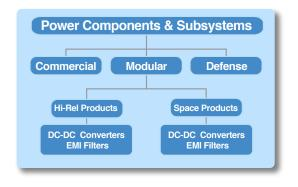
### **Crane Aerospace & Electronics**

Crane Aerospace & Electronics delivers proven systems, reliable components and flexible power solutions that excel in tough environments, from engines and landing gear to satellites, missiles and electronic countermeasure devices. Products and services are organized into six integrated solutions for aerospace and defense applications, including Sensing Components & Systems, Fluid Management, Power Components & Subsystems, Landing Gear Systems, Cabin Systems, and Microwave Components & Integrated Systems. For more information, visit www.craneae.com.

## **Power Components & Subsystems**

Crane is a provider of high quality, rugged power products with nearly 60 years of experience in power conversion, management, monitoring and energy storage. We offer a full line of off-the-shelf and custom power solutions for the commercial aerospace, defense and space markets for applications in avionics, communications, electronic countermeasures, missiles, radar, navigation, guidance and utility systems. A trusted industry leader in power and advanced packaging solutions, our ELDEC®, Interpoint® and Keltec® brand products meet the requirements for flight and mission critical applications while delivering the efficiency and reliability that our customers demand.

From the Mars Science Lab to commercial aircraft, missiles to fighter aircraft, our range of power products include custom, semi-custom or off-the-shelf products have proven their ability to operate in the most demanding environments. Our quality systems ensure reliable, repeatable, processes and performance.



## Modular Power – High Reliability DC-DC Converters and EMI Filters

The Modular Power segment includes Interpoint dc-dc converter and EMI filter modules that have proven performance in extreme environments where high reliability is required and failure is not an option. These modules are ideal for aerospace, military/defense, space, medical and industrial applications. We offer a standard line of high reliability dc-dc power converters fully qualified up to Class K, QML of MIL-PRF-38534.

To meet demanding time and cost targets, choose a product from the standard converters and filters. We offer over 1,000 off-the-shelf high-reliability dc-dc power conversion products. For more information please visit www.craneae.com/interpoint.

#### **Power Solutions**

#### **Power Solutions**

Power Solutions offers ELDEC, Interpoint and Keltec brand power conversion, power distribution and battery systems for the commercial aerospace, defense and space for use in avionics, ATA Chapter 24 Power Systems, communications, electronic countermeasures, missiles, radar, navigation, guidance and utility systems. Our power products, which are well known for high performance and high reliability, have proven performance in military/defense, aerospace, space and industrial applications. From modular power supplies to custom-designed power sub-systems, we can deliver what you need. Our range of power offerings include custom, semi-custom or off-the-shelf products. Our quality systems ensure reliable, repeatable, processes and performance.

#### DC-DC Converters and EMI Filters

Interpoint dc-dc converter and EMI filter modules have proven performance in extreme environments where high reliability is required and failure is not an option. They are ideal for aerospace, military/defense, space, medical and industrial applications.

We offer a standard line of high reliability dc-dc power converters fully qualified up to Class H QML, of MIL-PRF-38534. To meet demanding time and cost targets, choose a product from the standard converters and filters. Over 1,000 off-the-shelf high-reliability dc-dc power conversion products are available. For more information please visit www.craneae.com/interpoint.



### Interpoint DC-DC Converters and EMI Filter Overview

## **Interpoint Product Overview**

#### High Temperature Operation

High temperature ceramic capacitors and all-metal thermally-conductive cases provide full power over the operating range of -55 to +125°C (most products).

#### Constant Frequency Design

Our proprietary pulse-widthmodulated forward converter design produces constant frequency operation and excellent transient response.



#### **Full Hermeticity**

Hermetically sealed cases provide optimum protection for all components ensuring high reliability operation in harsh environments

#### Advanced Performance

Advanced magnetics and our patented Asymmetrical Power Transfer provides high power density, high efficiency and low height.

#### Standard Military Drawings

For highest reliability, a full range of our products are available as /883 products (Class H, QML). DC-DC Converters are available on Standard Microcircuit Drawings (SMD) and EMI filters are available on DLA Drawings.

#### **Innovative Solutions**

With over forty years of experience, we are your first source for power conversion products for high reliability applications. We have provided innovative power solutions for aerospace, military/defense, space and industrial applications where size, weight and reliability are critical to program success. Our high reliability products are classified as EAR99, no license required for export. Our EAR99 products have been used in commercial satellites.

#### **Modular Power Conversion**

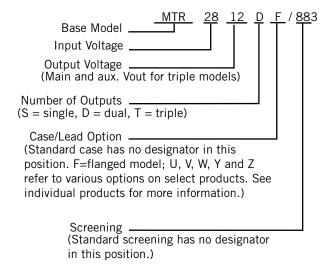
Choose from over 1,000 power conversion products. We were one of the first companies to qualify to MIL-STD-1772 (1987), which was DLA's microcircuit standard in 1987. Our first standard microcircuit drawing (SMD) for a Class H hybrid was issued in 1992, and our first Class K hybrid SMD was issued in 1997. In 1997, we were one of the first companies to certify manufacturing to Class K.

#### **Technical Support**

Applications Engineers are available to provide technical support by phone or email. Call +1 425-882-3100, option 7 or email powerapps@crane-eg.com. For the fastest response to a voice message or email please include your name, company name, a phone number, the model number and a brief statement of the problem.

#### **Part Numbering**

Our part numbering indicates the series (family), input voltage, output voltage, number of outputs, package configuration and screening code.



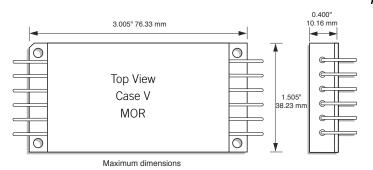
Model (Series)	Input Voltage (V)	Output Voltage (V)	Output Power (W)	Efficiency (% typical)	Operating Temperature	Screening	EMI Filter <sup>1</sup>
MOR	16 - 40	3.3, 5, 6.3, 9.5, 12, 15 ±3.3, ±5, ±6.3 ±9.5, ±12, ±15	66 - 120	77 - 87	- 55°C to +125°C	Standard, ES, or 883 (Class H-QML), Table 1 and Table 2	FMCE-1528
MHP270	160 - 400	5, 12, 15, 28 ±5, ±12, ±15	50 - 65	74 - 82	- 55°C to +100°C	Standard or ES	FME270
MFL	16 - 40	3.3, 5, 12, 15, 28 ±5, ±12, ±15	40 - 65	76 - 87	- 55°C to +125°C	Standard, ES, or 883 (Class H-QML) Table 1 and Table 2	FMCE-0828
MFX	16 - 50	3.3, 5	50	89 - 91	- 55°C to +125°C	Standard, ES, or 883 (Class H-QML) Table 1 and Table 2	FMCE-0528
MWR	14 - 50	+3.3 & ±12, +3.3 & ±15 +5 & ±12, +5& ±15	30 - 35	81 - 85	- 55°C to +125°C	Standard, ES, or 883 (Class H Screening) Table 1 and Table 2	FMCE-0528
FMTR	17 - 40	3.3, 5, 12, 15 ±5, ±12, ±15	20 - 30	75 - 83	- 55°C to +125°C	Standard or ES Table 3	Built-in filter
MTR (50)	16 - 50	3.3, 5, 8.5, 12, 15 ±5, ±12, ±15	20 - 30	74 - 81	- 55°C to +125°C	Standard, ES, or 883 (Class H-QML) Table 1 and Table 2	FMCE-0528
MTR (40)	16 - 40	3.3, 5, 12, 15, 18 ±5, ±12, ±15	20 - 30	76 - 84 20 - 30 - 55°C to +125°C	Standard, ES, or 883 (Class H-QML)	FMCE-0528	
		+5 & ±12, +5& ±15		75		Table 1 and Table 2	
MFK	16 - 50	1.8, 2.5, 3.3, 5, 5.7, 12, 15, 28 ±5, ±7, ±12. ±15	10 - 25	72 - 86	- 55°C to +125°C	Standard, ES, or 883 (Class H Screening) Table 1 and Table 2	FMCE-0528
MHV	16 - 50	3.3, 5, 12, 15 ±5, ±12, ±15	10 - 15	72 - 83	- 55°C to +125°C	Standard, ES, or 883 (Class H-QML) Table 1 and Table 2	FMCE-0528
		+5 & ±12, +5 & ±15	15	78		Table 1 and Table 2	
MHF+	16 - 40	1.9, 3.3, 5, 5.2, 5.3, 12, 15, 28 ±5, ±12, ±15	6.65 - 15	62 - 84	- 55°C to +125°C	Standard, ES, or 883 (Class H-QML)	FMCE-0528
WIIII T	16 - 48	+5 & ±12 +5 & ±15	15	76	- 55 0 10 +125 0	Table 1 and Table 2	TWOL-0320
MSA	16 - 40	5, 5.2, 12, 15 ±5, ±12, ±15	5	71 - 76	- 55°C to +125°C	Standard, ES, or 883 (Class H-QML) Table 1 and Table 2	FMCE-0328 or FMSA
MGA	16 - 40	5, 12, 15 ±5, ±12, ±15	5	71-	- 55°C to +125°C	Standard, ES, or 883 (Class H-QML) Table 1 and Table 2	FMCE-0328 or FMGA
MCH	12 - 50	5, 12, 15 ±5, ±12, ±15	1.5	76 - 79	- 55°C to +125°C	Standard, ES, or 883 (Class H-QML) Table 1 and Table 2	FMCE-0328 or FMSA
MGH	12 - 50	5, 12, 15 ±5, ±12, ±15	1.5	76 - 79	- 55°C to +125°C	Standard, ES, or 883 (Class H-QML) Table 1 and Table 2	FMCE-0328 or FMGA

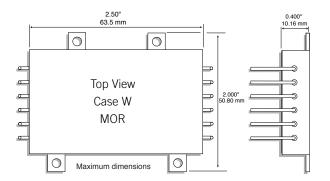
Note 1. The filters listed are suggested filters. Any of our high reliability filters can be used with our converters up to the filter's rated maximum current.

#### MOR SERIES™ CONVERTER—120 WATT OUR MOST VERSATILE CONVERTER

- Parallel operation with current share, up to 5 units (540 watts)
- Output flexibility, trim of 60% to 110%
- Operating temperature -55° to +125°C
- Input voltage 16 to 40 volts
- Transient protection 50 volts for 120 ms
- Fully isolated, magnetic feedback
- Fixed high frequency switching
- Remote sense
- Inhibit function
- Sync In and Sync Out
- Indefinite short circuit protection
- High power density with up to 87% typical efficiency

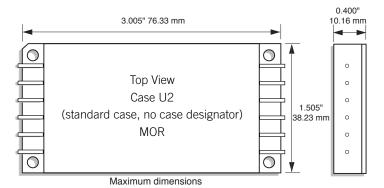
With up to 120 watts of output power, the MOR Series™ of dc-dc converters operates from a standard 28 volt bus with input voltage of 16 to 40 volts. Full operation over -55° to +125°C makes the MOR Series an ideal choice for aerospace, military, space and other high reliability applications. In compliance with MIL-STD-704D, the converters will withstand transients of up to 50 volts for up to 120 milliseconds. Use our FME28-461 EMI filter to pass MIL-STD-461C, CE03 requirements. Available with Standard, ES or 883 (Class H-QML), Quality Assurance screening. See Table 1 and Table 2. For the most current specifications refer to the MOR datasheet at www.interpoint.com/MOR.



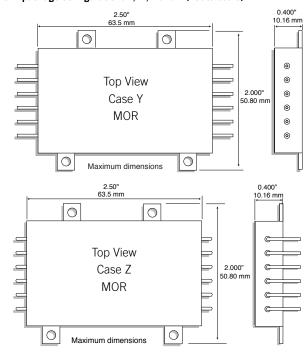


MODEL	INDUT (\/)	OUTPUT AT FULL LOAD				
MIUDEL	INPUT (V)	OUTPUT (V)	CURRENT (A)	POWER MAX. (W)	EFF (% typ.)	
MOR283R3S	16 to 40	3.3	20.00	66	78	
MOR2805S	16 to 40	5	20.00	100	81	
MOR286R3S	16 to 40	6.3	16.00	100	83	
MOR289R5S	16 to 40	9.5	11.00	105	84	
MOR2812S	16 to 40	12	9.20	110	86	
MOR2815S	16 to 40	15	8.00	120	87	
MOR283R3D	16 to 40	±3.3	20.00 <sup>1</sup>	66 <sup>1</sup>	77	
MOR2805D	16 to 40	±5	20.00 <sup>1</sup>	100 <sup>1</sup>	81	
MOR286R3D	16 to 40	±6.3	16.00 <sup>1</sup>	100 <sup>1</sup>	83	
MOR289R5D	16 to 40	±9.5	11.05 <sup>1</sup>	105 <sup>1</sup>	84	
MOR2812D	16 to 40	±12	9.16 <sup>1</sup>	110 <sup>1</sup>	86	
MOR2815D	16 to 40	±15	8.00 <sup>1</sup>	120 <sup>1</sup>	87	

1. Up to 70% of the total current/power is available from either output providing the opposite output is carrying at least 30% of the power in use. The specification shown is the maximum total current/power.



#### Also available in package configurations V, W, Y and Z (not to scale):



#### MHP270 SERIES™ CONVERTERS—65 WATT

- Parallel operation with current share, up to 5 units (276 watts)
- Operating range -55° to +100°C
- Transient protection 450 volts for 50 ms

The high power density MHP270 Series uses current mode voltage control to allow parallel current sharing for increased power. See Table 3. For the most current specifications refer to the MHP270 datasheet at www.interpoint.com/MHP.

#### MFL SERIES™ CONVERTERS—65 WATT

- Parallel operation with current share, up to 3 units
- -55° to +125°C operation
- 50 volts for 120 ms transient protection
- Fully isolated, magnetic feedback
- Remote sense or output trim on single output models

The MFL Series converters offer up to 65 watts output power in a sealed metal case. Standard features include undervoltage lockout, remote sense and sync. Available with Standard, ES or 883 (Class H-QML)screening. See Screening Table 1 and Table 2. For the most current specifications refer to the MFL datasheet at www.interpoint.com/MFL.

#### FMTR SERIES™ CONVERTERS—30 WATT

- EMI input filter, up to 50 dB attenuation
- High frequency output filter
- -55° to +125°C operation
- 17 to 40 volts input
- Up to 50 volts for 50 ms transient protection
- Fully isolated, magnetic feedback
- Trim and remote sense on singles
- Inhibit and synchronization functions

The FMTR Series™ of dc-dc converters has a 2.7 amp EMI input filter that meets MIL-STD-461C, CEO3 and allows filtering of additional converters through the filter output pins up to the current limit of the filter. FMTR converters are packaged in hermetically sealed metal cases, making them ideal for use in aerospace, military and other high reliability applications. Available with Standard or ES Quality Assurance screening. See See Table 3. For the most current specifications refer to the FMTR datasheet at www.interpoint.com/MO2.

MODEL INPUT (V)		OUTPUT AT FULL LOAD				
INIODEL	INFUL(V)	OUTPUT (V)	CURRENT (A)	POWER MAX. (W)	EFF (% min.)	
MHP27005S	160 to 400	5	10.00	50	76	
MHP27012S	160 to 400	12	5.00	60	81	
MHP27015S	160 to 400	15	4.33	65	80	
MHP27028S	160 to 400	28	2.32	65	80	
MHP27005D	160 to 400	±5	10.00 <sup>1</sup>	50 <sup>1</sup>	74	
MHP27012D	160 to 400	±12	5.00 <sup>1</sup>	60 <sup>1</sup>	81	
MHP27015D	160 to 400	±15	4.33 <sup>1</sup>	65 <sup>1</sup>	82	

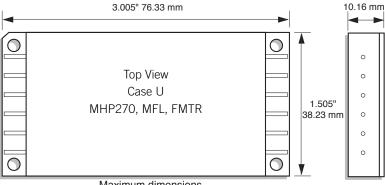
1. Up to 70% of the total current/power is available from either output providing the opposite output is carrying at least 30% of the power in use. The specification shown is the maximum total current/power.

MODEL	INDUT (1)	OUTPUT AT FULL LOAD				
MODEL	INPUT (V)	OUTPUT (V)	CURRENT (A)	POWER MAX. (W)	EFF (% typ.)	
MFL283R3S	16 to 40	3.3	12.12	40	76	
MFL2805S	16 to 40	5	10.00	50	80	
MFL2812S	16 to 40	12	5.00	60	86	
MFL2815S	16 to 40	15	4.33	65	87	
MFL2828S	16 to 40	28	2.32	65	86	
MFL2805D	16 to 40	±5	10.00 <sup>1</sup>	50 <sup>1</sup>	80	
MFL2812D	16 to 40	±12	5.00 <sup>1</sup>	60 <sup>1</sup>	86	
MFL2815D	16 to 40	±15	4.33 <sup>1</sup>	65 <sup>1</sup>	87	

 Up to 70% of the total current/power is available from either output providing the opposite output is carrying at least 30% of the power in use. The specification shown is the maximum total current/power.

MODEL	INPUT (V)	OUTPUT AT FULL LOAD				
INIODEL	INFUL(V)	OUTPUT (V)	CURRENT (A)	POWER MAX. (W)	EFF (% typ.)	
FMTR283R3S	17 to 40	3.3	6.06	20	75	
FMTR2805S	17 to 40	5	5.00	25	77	
FMTR2812S	17 to 40	12	2.50	30	82	
FMTR2815S	17 to 40	15	2.00	30	83	
FMTR2805D	17 to 40	±5	5.00 <sup>1</sup>	25 <sup>1</sup>	77	
FMTR2812D	17 to 40	±12	2.50 <sup>1</sup>	30 <sup>1</sup>	80	
FMTR2815D	17 to 40	±15	2.00 <sup>1</sup>	30 <sup>1</sup>	82	

 Up to 90% of the total current/power is available from either output providing the opposite output is carrying at least 10% of the power in use. The specification shown is the maximum total current/power.



Maximum dimensions

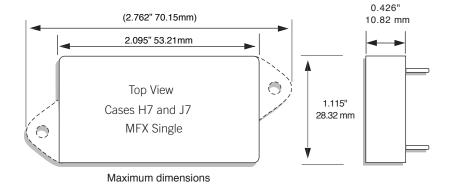
## MFX SERIES™ CONVERTERS—50 WATT SINGLE

- Up to 90% typical efficiency
- ±10% trimmable outputs
- Input voltage range 16 to 50 volts
- Transient protection up to 80 volts
- Operating temperature -55° to +125°C
- Fully isolated, magnetic feedback
- Inhibit function
- Indefinite short circuit and overload protection
- Undervoltage lockout

The high efficiency MFX Series converters are in a hermetically sealed package. Also available in a flanged package. Features for the isolated, regulated units include inhibit, undervoltage lockout and voltage trim.

Available with Standard, ES or 883 (Class H-QML), Quality Assurance screening. See Table 1 and Table 2. For the most current specifications refer to the MFX datasheet at www.interpoint.com/MFX.

MODEL	INPUT (V)	OUTPUT AT FULL LOAD			
		OUTPUT (V)	CURRENT (A)	POWER MAX. (W)	EFF (% typ.)
MFX283R3S	16 to 50	3.3	15.15	50	89
MFX2805S	16 to 50	5	10.00	50	91



www.craneae.com/interpoint

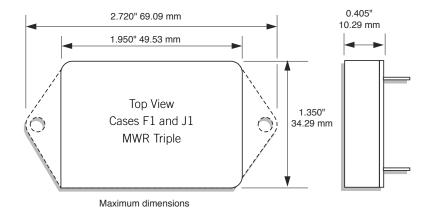
## MWR SERIES™ CONVERTERS—35 WATT TRIPLE OUTPUT

- Input voltage range 14 to 50 volts
- Transient protection up to 80 volts for one second
- Operating temperature -55° to +125°C
- Fully isolated, magnetic feedback
- Inhibit function, synchronization function
- Indefinite short circuit protection
- Undervoltage lockout
- Up to 33 W/in<sup>3</sup>, up to 85% typical efficiency

The MWR Series of high frequency dc-dc converters offers a wide input voltage range of 14 to 50 volts and up to 35 watts of output power. The units are capable of withstanding short term transients up to 80 volts for one second. The package is a hermetically sealed, welded metal case. Flanged and non-flanged models are available. See Table 1 and Table 2. For the most current specifications refer to the MWR datasheet at www. interpoint.com/MWR.

MODEL	INDLIT (V)	OUTPUT AT FULL LOAD					
WIODEL	INPUT (V)	OUTPUT (V)	CURRENT (A)	POWER MAX. (W)	EFF (% typ.)		
MWR283R312T	14 to 50	Main +3.3 & Aux. ±12	3 1.67 <sup>1</sup>	10 20 <sup>1</sup>	81		
MWR283R315T	14 to 50	Main +3.3 & Aux. ±15	3 1.34 <sup>1</sup>	10 20 <sup>1</sup>	82		
MWR28512T	14 to 50	Main +5 & Aux. ±12	3 1.67 <sup>1</sup>	15 20 <sup>1</sup>	84		
MWR28515T	14 to 50	Main +5 & Aux. ±15	3 1.34 <sup>1</sup>	15 20 <sup>1</sup>	85		

1. Up to 70% of the total auxiliary current/power is available from either auxiliary output, providing the opposite output is carrying at least 30% of the total auxiliary power in use. The specification shown is the maximum total current/power.



# MTR (50) SERIES™ CONVERTERS—30 WATT SINGLE OR DUAL

- Input voltage range 16 to 50 volts
- Transient protection up to 80 V per MIL-STD-704A
- Operating temperature -55° to +125°C
- Fully isolated, magnetic feedback
- Fixed high frequency switching
- Indefinite short circuit and overload protection
- Up to 84% typical efficiency

The high frequency MTR Series converters are in a hermetically sealed package. Also available in a flanged package. Features for the isolated, regulated units include inhibit, remote sense, voltage trim and synchronization. The cover marking for the MTR 50 has "MTR (50) DC-DC CONVERTER" below the model number. Available with Standard, ES or 883 (Class H-QML), Quality Assurance screening. See Table 1 and Table 2. For the most current specifications refer to the MTR 50 datasheet at www. interpoint.com/MTR50.

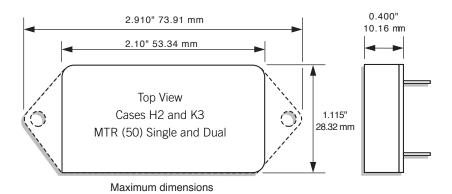
For information on ordering an MTR Series MTR 50, please contact your sale representative. You can find contact information at www.interpoint.com/contact.

М	MTR28XXXX MTR(50) DC-DC CONVERTER △△△B					
	interpoint					
SN		DC				
		sc				
•	MADE IN TAIWAN	CAGE 50821				

COVER MARKING FOR MTR (50) - 50 VIN

MODEL	INDUT (V)	OUTPUT AT FULL LOAD				
INIODEL	INPUT (V)	OUTPUT (V)	CURRENT (A)	POWER MAX. (W)	EFF (% typ.)	
MTR283R3S	16 to 50	3.3	6.06	20	74	
MTR2805S	16 to 50	5	5.00	25	77	
MTR288R5S	16 to 50	8.5	2.94	25	81	
MTR2812S	16 to 50	12	2.50	30	80	
MTR2815S	16 to 50	15	2.00	30	80	
MTR2805D	16 to 50	±5	5.00 <sup>1</sup>	25 <sup>1</sup>	79	
MTR2812D	16 to 50	±12	2.50 <sup>1</sup>	30 <sup>1</sup>	80	
MTR2815D	16 to 50	±15	2.00 <sup>1</sup>	30 <sup>1</sup>	80	

- 1. Up to 90% of the total current/power is available from either dual output, providing the opposite output is carrying at least 10% of the power in use. The specification shown is the maximum total current/power.
- 2. Up to 90% of the total auxiliary current/power is available from either auxiliary output, providing the opposite output is carrying at least 10% of the total auxiliary power in use. The specification shown is the maximum total current/power. Total from auxiliaries not to exceed 10 watts.



## MTR (40) MTR SERIES™ CONVERTERS—30 WATT SINGLE, DUAL OR TRIPLE

- No cross-regulation error on triple output models
- Operating temperature -55° to +125°C
- Transient protection 50 volts for 50 ms
- · Fully isolated, magnetic feedback
- Fixed high frequency switching
- Indefinite short circuit and overload protection

The high frequency MTR Series converters are in a hermetically sealed package. Also available in a flanged package. Features for the isolated, regulated units include inhibit, remote sense, voltage trim and synchronization. Available with Standard, ES or 883 (Class H-QML), Quality Assurance screening. See Table 1 and Table 2. For the most current specifications refer to the MTR 40 datasheet at www.interpoint.com/MTR40.

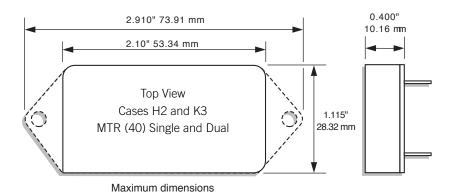
For information on ordering an MTR Series MTR 40, please contact your sale representative. You can find contact information at www.interpoint.com/contact.

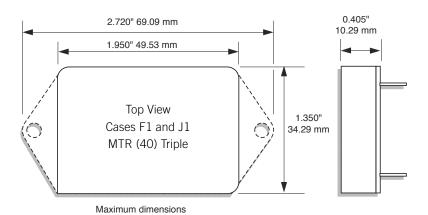
MODEL	INDUT (V)	OUTPUT AT FULL LOAD				
INIODEL	INPUT (V)	OUTPUT (V)	CURRENT (A)	POWER MAX. (W)	EFF (% typ.)	
MTR283R3S	16 to 40	3.3	6.06	20	76	
MTR2805S	16 to 40	5	5.00	25	78	
MTR2812S	16 to 40	12	2.50	30	83	
MTR2815S	16 to 40	15	2.00	30	84	
MTR2818S	16 to 40	18	1.67	30	84	
MTR2805D	16 to 40	±5	5.00 <sup>1</sup>	25 <sup>1</sup>	78	
MTR2812D	16 to 40	±12	2.50 <sup>1</sup>	30 <sup>1</sup>	81	
MTR2815D	16 to 40	±15	2.00 1	30 <sup>1</sup>	83	
MTR28512T	16 to 40	Main +5 & Aux. ±12	4.00 0.830 <sup>2</sup>	30 <sup>2</sup>	75	
MTR28515T	16 to 40	Main +5 & Aux. ±15	4.00 0.666 <sup>2</sup>	30 <sup>2</sup>	75	

- Up to 90% of the total current/power is available from either dual output, providing the opposite output is carrying at least 10% of the power in use. The specification shown is the maximum total current/power.
- 2. Up to 90% of the total auxiliary current/power is available from either auxiliary output, providing the opposite output is carrying at least 10% of the total auxiliary power in use. The specification shown is the maximum total current/power. Total from auxiliaries not to exceed 10 watts.



COVER MARKING FOR MTR - 40 VIN





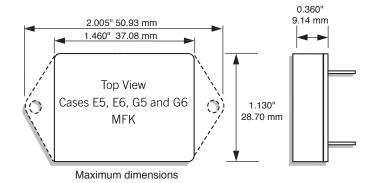
#### MFK SERIES™ CONVERTERS—25 WATT

- 16 to 50 volt input
- Up to 87% typical efficiency, 42 W/in<sup>3</sup>
- 65 volts for up to 1 second transient protection
- Undervoltage lockout
- -55°C to +125°C operation
- · Fully isolated
- Magnetic feedback
- Fixed frequency, 500 kHz typical
- Inhibit and sync function
- Output short circuit protection

The MFK Series offers a new standard of performance for small size and high power density. At just 0.360 inch high and a total footprint of 1.7 in<sup>2</sup>, this low profile package offers a total power density of up to 42 watts per cubic inch. The wide input voltage range is further supplemented by an ability to withstand up to a 65 volt transient for up to one second. Typical output ripple is as low as 40 mV at room. The MFK converters current mode control system provides excellent dynamic response and noise rejection. Audio rejection is typically 50 dB. Output voltage response for a 50% to 100% step load transient is as low as 4% with a 400 µs recovery time. Input ripple current is typically 35 mA p-p with output ripple voltage 30 mV p-p at 20 MHz BW. Available with Standard or ES screening. See Table 1 and Table 3. For the most current specifications refer to the MFK datasheet at www.interpoint.com/MFK.

MODEL	INDUT (\/)	OUTPUT AT FULL LOAD				
INIODEL	INPUT (V)	OUTPUT (V)	CURRENT (A)	POWER MAX. (W)	EFF (% typ.)	
MFK281R8S	16 to 50	1.8	5.56	10	72	
MFK282R5S	16 to 50	2.5	5.0	12.5	76	
MFK283R3S	16 to 50	3.3	4.55	15	79	
MFK2805S	16 to 50	5	4.0	20	82	
MFK285R7S	16 to 50	5.7	4.0	22.8	82	
MFK2812S	16 to 50	12	2.08	25	86	
MFK2815S	16 to 50	15	1.67	25	87	
MFK2828S	16 to 50	28	0.89	25	84	
MFK2805D <sup>1</sup>	16 to 50	±5	4.0	20	81	
MFK2807D <sup>1</sup>	16 to 50	±7	3.0 <sup>1</sup>	21 <sup>1</sup>	83	
MFK2812D <sup>1</sup>	16 to 50	±12	2.08 1	25 <sup>1</sup>	85	
MFK2815D <sup>1</sup>	16 to 50	±15	1.66 <sup>1</sup>	25 <sup>1</sup>	86	

1. Up to 90% of the total current/power is available from either output, providing the opposite output is carrying at least 10% of the power in use. The specification shown is the maximum total current/power.



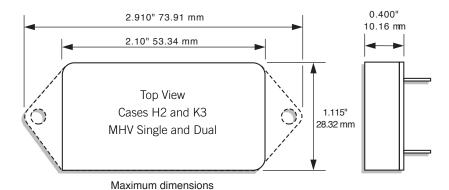
#### MHV SERIES™ CONVERTERS—15 WATT

- No cross-regulation error on dual outputs
- Operating temperature -55° to +125°C
- Input voltage range 16 to 50 volts
- Transient protection up to 80 volts for 120 ms
- Fixed frequency switching
- Output trim on single output models
- Inhibit and sync functions
- Up to 83% typical efficiency

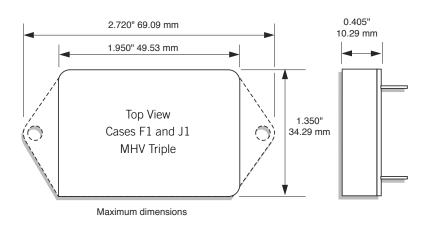
The wide input voltage range is further supplemented by an ability to withstand an 80 volt transient for 120 milliseconds. Typical output ripple is as low as 15 mV at 20 MHz. Available with Standard, ES or 883 (Class H-QML), Quality Assurance screening. See Table 1 and Table 2. For the most current specifications refer to the MHV datasheet at www.interpoint.com/MHV.

		OUTPUT AT FULL LOAD					
MODEL	INPUT (V)	OUTFUL AT FULL LUAD					
WIODEL	INI OT (V)	OUTPUT (V)	CURRENT (A)	POWER MAX. (W)	EFF (% typ.)		
MHV283R3S	16 to 50	3.3	3.03	10	72		
MHV2805S	16 to 50	5	3.00	15	77		
MHV2812S	16 to 50	12	1.25	15	81		
MHV2815S	16 to 50	15	1.00	15	81		
MHV2805D	16 to 50	±5	3.00 <sup>1</sup>	15 <sup>1</sup>	79		
MHV2812D	16 to 50	±12	1.25 <sup>1</sup>	15 <sup>1</sup>	83		
MHV2815D	16 to 50	±15	1.00 <sup>1</sup>	15 <sup>1</sup>	83		
MHV28512T	16 to 50	Main +5 & Aux. ±12	2.00 0.416 <sup>2</sup>	15 <sup>2</sup>	78		
MHV28515T	16 to 50	Main +5 & Aux. ±15	2.00 0.333 <sup>2</sup>	15 <sup>2</sup>	78		

- 1. Up to 7.5 watts is available from either dual output. The specification shown is the maximum total current/power.
- 2. Up to 80% of the total auxiliary current/power is available from either auxiliary output, providing the opposite auxiliary output is carrying at least 20% of the auxiliary power in use. Total auxiliary power not to exceed 5 watts. The specification shown is the maximum total current/power.



(Refer to the full datasheet for MTR Dual non-883 dimensions)



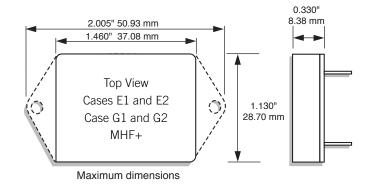
## MHF+ SERIES™ CONVERTERS—15 WATT SINGLE, DUAL OR TRIPLE

- Hermetically sealed case
   0.33 inches (8.38 mm) high
- Operating temperature -55° to +125°C
- Input voltage 16 to 40 volts (16 to 48 volts triple)
- Transient protection
  - Single and dual: 50 volts for 50 ms
  - Triple: 80 volts for 120 ms
- Fully isolated
- Fixed high frequency switching
- Inhibit and synchronization functions
- Indefinite short circuit protection
- Up to 84% typical efficiency

MHF+ Series of converters provide up to 15 watts output power over the full –55 to +125°C temperature range. The converters are packaged in hermetically sealed metal cases using only 1.7 square inches of board area and are 0.330" high. Up to 84% typical efficiency. Single, dual and triple outputs available with Standard, ES or 883 (Class H-QML), Quality Assurance screening. See Table 1 and Table 2. For the most current specifications refer to the MHF+ datasheet at www.interpoint.com/MHF.

		1					
MODEL	INPUT (V)		OUTPUT AT FULL LOAD				
INIODEL	INIODEL INIOT (V)		CURRENT (A)	POWER MAX. (W)	EFF (% typ.)		
MHF+281R9S	16 to 40	1.9	3.50	6.65	62		
MHF+283R3S	16 to 40	3.3	2.40	8	75		
MHF+2805S	16 to 40	5	2.40	12	77		
MHF+285R2S	16 to 40	5.2	2.40	12.48	77		
MHF+285R3S	16 to 40	5.35	2.83	15	77		
MHF+2812S	16 to 40	12	1.25	15	79		
MHF+2815S	16 to 40	15	1.00	15	80		
MHF+2828S	16 to 40	28	0.536	15	84		
MHF+2805D	16 to 40	±5	2.40 <sup>1</sup>	12 <sup>1</sup>	79		
MHF+2812D	16 to 40	±12	1.25 <sup>1</sup>	15 <sup>1</sup>	83		
MHF+2815D	16 to 40	±15	1.00 <sup>1</sup>	15 <sup>1</sup>	84		
MHF+28512T <sup>2</sup>	16 to 48	+5 & ±12	1.50 0.625 <sup>2</sup>	15 <sup>2</sup>	76		
MHF+28515T <sup>2</sup>	16 to 48	+5 & ±15	1.50 0.500 <sup>2</sup>	15 <sup>2</sup>	76		

- 1. Up to 90% of the total current/power (80% for the MHF+2805D) is available from either dual output, providing the opposite output is carrying at least 10% of the power in use (20% for the MHF+2805D). The specification shown is the maximum total current/power.
- 2. The sum of the auxiliary output power may not exceed 7.5 watts. Up to 5 watts (approximately 66%) of the total auxiliary power is available from either output provided the opposite auxiliary is simultaneously carrying 2.5 watts (approximately 33%) of the total auxiliary power.



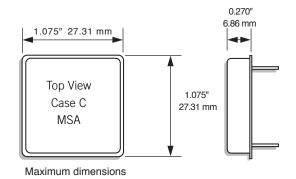
#### MSA SERIES™ CONVERTERS—5 WATT

- Small size of 1.16 in<sup>2</sup> (7.5 cm<sup>2</sup>)
- Operating temperature -55° to +125°C
- Input voltage range 16 to 40 volts
- Transient protection 50 volts for 50 ms
- Fully isolated
- Fixed high frequency switching
- Inhibit function
- Indefinite short circuit protection
- Up to 74% typical efficiency

The MSA Series converters offer up to 5 watts output power in our low profile case—just 0.270 inches high. These regulated, isolated converters offer 500 kHz switching and full power operation over the full temperature range of -55° to +125°C. Audio rejection is up to 50 dB. No external capacitors are required. Metal hermetically sealed cases. Single and dual outputs. Available with Standard, ES or 883 (Class H-QML), Quality Assurance screening. See Table 1 and Table 2. For the most current specifications refer to the MSA datasheet at www.interpoint.com/MSA.

MODEL	INPUT (V)	OUTPUT AT FULL LOAD				
INIODEL	INFUL(V)	OUTPUT (V)	CURRENT (A)	POWER MAX. (W)	EFF (% typ.)	
MSA2805S	16 to 40	5	1.00	5	71	
MSA285R2S	16 to 40	5.2	0.962	5	71	
MSA2812S	16 to 40	12	0.417	5	76	
MSA2815S	16 to 40	15	0.333	5	76	
MSA2805D	16 to 40	±5	1.00 <sup>1</sup>	5 <sup>1</sup>	72	
MSA2812D	16 to 40	±12	0.417 <sup>1</sup>	5 <sup>1</sup>	75	
MSA2815D	16 to 40	±15	0.333 <sup>1</sup>	5 <sup>1</sup>	75	

 Up to 80% of the total current/power is available from either output providing the opposite output is carrying at least 20% of the power in use. The specification shown is the maximum total current/power.



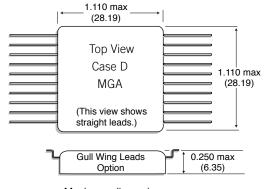
#### MGA SERIES™ CONVERTERS—5 WATT

- Surface mount package, 1.23 in<sup>2</sup> (7.9 cm<sup>2</sup>)
- Operating temperature -55° to +125°C
- Input voltage range 16 to 40 volts
- Transient protection 50 volts for 50 ms
- Fully isolated
- Fixed high frequency switching
- Inhibit function
- Indefinite short circuit protection
- Up to 74% typical efficiency

The MGA Series converters offer up to 5 watts output power in our lowest profile case—just 0.250 inches high. These regulated, isolated converters offer 500 kHz switching and full power operation over the full temperature range of -55° to +125°C. Audio rejection is up to 50 dB. No external capacitors are required. Metal sealed cases. Single and dual outputs. Available with Standard, ES or 883 (Class H-QML), Quality Assurance screening. See Table 1 and Table 2. For the most current specifications refer to the MGA datasheet at www.interpoint.com/MGA.

			OUTPUT AT FULL LOAD				
MODEL	INPUT (V)	OUTPUT (V)	CURRENT (A)	POWER MAX. (W)	EFF (% typ.)		
MGA2805S	16 to 40	5	1.00	5	71		
MGA2812S	16 to 40	12	0.417	5	76		
MGA2815S	16 to 40	15	0.333	5	76		
MGA2805D	16 to 40	±5	1.00 <sup>1</sup>	5 <sup>1</sup>	72		
MGA2812D	16 to 40	±12	0.417 <sup>1</sup>	5 <sup>1</sup>	75		
MGA2815D	16 to 40	±15	0.333 <sup>1</sup>	5 1	75		

1. Up to 80% of the total current/power is available from either output providing the opposite output is carrying at least 20% of the power in use. The specification shown is the maximum total current/power.



Maximum dimensions

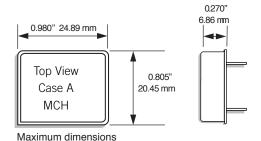
#### MCH SERIES™ CONVERTERS—1.5 WATT

- Small footprint of 0.79 in<sup>2</sup> (5.1 cm<sup>2</sup>)
- Operating temperature -55°C to +125°C
- Input voltage range 12 to 50 volts
- Transient protection 80 volts for up to 120 ms
- Up to 70 volts for the 15 volt single and dual models
- Fully isolated, magnetic feedback
- Fixed frequency switching
- Inhibit function
- Indefinite short circuit protection
- Undervoltage lockout
- Up to 79% typical efficiency

The MCH offers 1.5 watts in 0.8 square inches. The parts offer full power operation from 12 to 50 volts input over the full -55° to +125°C temperature range. Single and dual outputs. Available with Standard, ES or 883 (Class H-QML), Quality Assurance screening. See Table 1 and Table 2. For the most current specifications refer to the MCH datasheet at www. interpoint.com/MCH.

MODEL	INDUT (//)	OUTPUT AT FULL LOAD			
MODEL	INPUT (V)	OUTPUT (V)	CURRENT (A)	POWER MAX. (W)	EFF (% typ.)
MCH2805S	12 to 50	5	0.300	1.5	77
MCH2812S	12 to 50	12	0.125	1.5	79
MCH2815S	12 to 50	15	0.100	1.5	79
MCH2805D	12 to 50	±5	±0.300 <sup>1</sup>	1.5 <sup>1</sup>	77
MCH2812D	12 to 50	±12	±0.125 <sup>1</sup>	1.5 <sup>1</sup>	77
MCH2815D	12 to 50	±15	±0.100 <sup>1</sup>	1.5 <sup>1</sup>	76

 Up to 80% of the total current/power is available from either output providing the opposite output is carrying at least 20% of the power in use. The specification shown is the maximum total current/power.



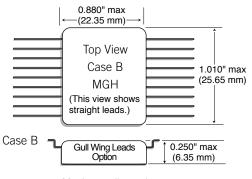
#### MGH SERIES™ CONVERTERS—1.5 WATT

- Surface mount package, 0.89 in<sup>2</sup> (5.7 cm<sup>2</sup>)
- Operation temperature -55°C to +125°C
- Input voltage range 12 to 50 volts
- Transient protection 80 volts for up to 120 ms
  - Up to 70 volts for the 15 volt single and dual models
- Fully isolated, magnetic feedback
- Fixed frequency switching
- Inhibit function
- Indefinite short circuit protection
- Undervoltage lockout
- Up to 79% typical efficiency

The MGH offers 1.5 watts of full power operation from 12 to 50 volts input over the full -55° to +125°C temperature range. Single and dual outputs. Available with Standard, ES or 883 (Class H-QML), Quality Assurance screening. See Table 1 and Table 2. For the most current specifications refer to the MGH datasheet at www.interpoint.com/MGH.

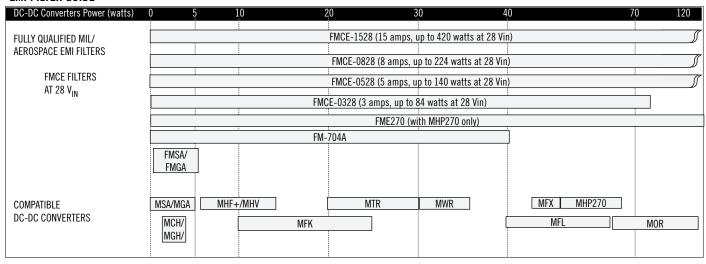
		1		,		
MODEL	INDUT (A)	OUTPUT AT FULL LOAD				
INIODEL	INPUT (V)	OUTPUT (V)	CURRENT (A)	POWER MAX. (W)	EFF (% typ.)	
MGH2805S	12 to 50	5	0.300	1.5	77	
MGH2812S	12 to 50	12	0.125	1.5	79	
MGH2815S	12 to 50	15	0.100	1.5	79	
MGH2805D	12 to 50	±5	±0.300 <sup>1</sup>	1.5 <sup>1</sup>	77	
MGH2812D	12 to 50	±12	±0.125 <sup>1</sup>	1.5 <sup>1</sup>	77	
MGH2815D	12 to 50	±15	±0.100 <sup>1</sup>	1.5 <sup>1</sup>	76	

1. Up to 80% of the total current/power is available from either output providing the opposite output is carrying at least 20% of the power in use. The specification shown is the maximum total current/power.



Maximum dimensions

#### **EMI FILTER GUIDE**



All filters may be used with multiple converters up to the rated current of the filter.

Model	FMCE Drop-in Replacement for	Input Voltage (V)	Current (Max. A)	Minimum Attenuation (dB) @ 500 kHz	Screening	Compatible Converter
FMCE-1528	FME28-461	-0.5 to 50	15	60	Standard, ES, or 883 (Class H-QML) Table 1 and Table 2	MOR, MFL, MFX, MWR, MTR, MFK, MHV, MHF+, MSA, MGA, MCH, MGH
FMCE-0828	FMD28-461	05 to 50	8	50	Standard, ES, or 883 (Class H-QML) Table 1 and Table 2	MOR, MFL, MFX, MWR, MTR, MFK, MHV, MHF+, MSA, MGA, MCH, MGH,
FMCE-0528	FMC-461	05 to 50	5	55	Standard, ES, or 883 (Class H-QML) Table 1 and Table 2	MOR, MFL, MFX, MWR, MTR, MFK, MHV, MHF+, MSA, MGA, MCH, MGH
FMCE-0328	FMH-461	05 to 50	3	50	Standard, ES, or 883 (Class H-QML) Table 1 and Table 2	MFX, MWR, MTR, MFK, MHV, MHF+, MSA, MGA, MCH, MGH
FM-704A <sup>1</sup>		16 to 40	2.5 @ 16 Vin 1.0 @ 40 Vin	60	Standard, ES, or 883 (Class H-QML) Table 1 and Table 2	MOR, MFL, MFX, MWR, MTR, MHV, MHF+, MSA, MGA, MCH, MGH
FME270-461		0 to 400	1.5	40	Standard or ES	MHP270
FMSA-461		0 to 50	0.80	55	Standard, ES, or 883 (Class H-QML) Table 1 and Table 2	MSA and MCH Series
FMGA-461		0 to 50	0.80	55	Standard, ES, or 883 (Class H-QML) Table 1 and Table 2	MGA and MGH Series

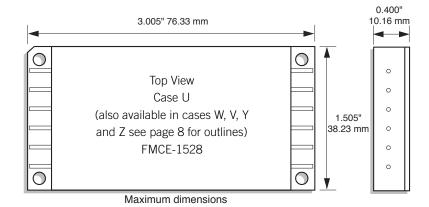
<sup>1.</sup> FM-704A has a transient suppression feature and cannot be used above a 40 volt dc input.

#### FMCE-1528™ EMI FILTER—15 AMP

- Attenuation to 70 dB at 500 kHz, typical
- Filter multiple converters up to the rated current
- Operating temperature -55° to +125°C
- Transient rating -0.5 to 80 volts for 1 second
- Up to 15 amps throughput current over the full input voltage range of -0.5 to 50 volts
- · Compliant to
  - MIL-STD-461C.CE03
  - MIL-STD-461D, E and F CE102
  - MIL-STD-461C CS01
  - MIL-STD-461D, E and F CS101

The FMCE-1528 is a drop-in replacement for the FME28-461. One filter can be used with multiple converters up to the rated output current of the filter. Operating temperature is –55 to +125°C. FMCE-1528 filters are available with Standard, ES or 883 (Class H-QML), Quality Assurance screening. See Table 1 and Table 2. For the most current specifications refer to the FMCE-1528 datasheet at www.interpoint.com/FØ9.


MODEL	INPUT (V)	MAXIMUM CURRENT (A)	MINIMUM ATTENUATION	COMPATIBLE CONVERTERS
FMCE-1528	-0.5 to 50	15 (Over the full temperature range and input voltage range.)	60 dB @ 500 kHz	MOR, MFL, MTR, MHV, MHF+, MSA, MGA, HSH, MCH, MGH

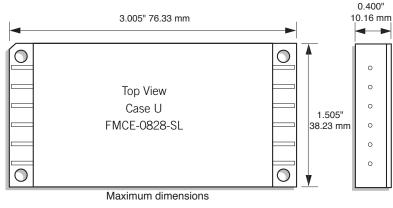


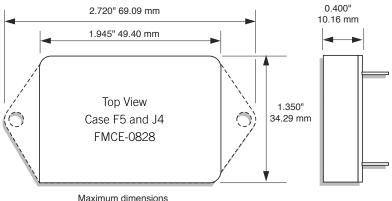
#### FMCE-0828™ EMI FILTERS— 8 AMP

- Attenuation 60 dB at 500 kHz, typical
- Operating temperature -55° to +125°C
- Nominal 28 volt input, -0.5 to 50 volts operation
- Transient rating -0.5 to 80 volts for 1 second
- Up to 8 amps throughput current over the full input voltage range of -0.5 to 50 volts
- Compliant to
- MIL-STD-461C CE03
- MIL-STD-461D, E and F CE102
- MIL-STD-461C CS01
- MIL-STD-461D, E and F CS101

FMCE-0828 is a drop in replacement for the FMD28-461 EMI filter and has a higher current rating. FMCE-0828 filters minimize electromagnetic interference (EMI) for the MFL, MOR, MTR, MHV and MHF+ Series of converters. One filter can be used with multiple converters up to the rated output current of the filter. FMCE-0828 filters are available with Standard, ES or 883 (Class H-QML), Quality Assurance screening. See Table 1 and Table 2. For the most current specifications refer to the FMCE-0828 datasheet at www.interpoint.com/F10.







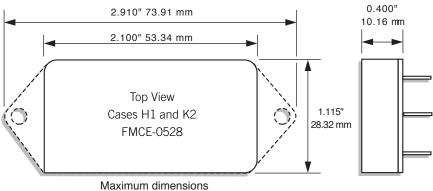
Page 17 www.craneae.com/interpoint

#### FMCE-0528™ EMI FILTER—5 AMPS

- Attenuation to 60 dB at 500 kHz, typical
- Operating temperature -55° to +125°C
- Nominal 28 volt input, -0.5 to 50 volts operation with or without transorb
- Transient rating -0.5 to 80 volts for 1 second
- Up to 5 amps throughput current over the full input voltage range -0.5 to 50 volts
- Compliant to
- MIL-STD-461C CE03
- MIL-STD-461D, E and F CE102
- MIL-STD-461C CS01
- MIL-STD-461D, E, and F CS101

The FMCE-0528™ EMI filter is a drop-in replacement for the FMC-461 and has a higher current rating. The FME-0528-TR filter has a fast-reacting (1 pico second) transient suppressor, which begins clamping the input voltage at approximately 47 volts to protect the dc-dc converter from damage. The FMCE-0528 does not have a transorb. Available with Standard, ES or 883 (Class H-QML), Quality Assurance screening. See Table 1 and Table 2. For the most current specifications refer to the FMCE-0528 datasheet at www.interpoint.com/F11.

MODEL	INPUT (V)	MAXIMUM CURRENT (A)	MINIMUM ATTENUATION	COMPATIBLE CONVERTERS
FMCE-0528	-0.5 to 50	5	55 dB @ 500 kHz	MTR, MHV, MHF+, MSA, MGA, HSH, MCH, MGH

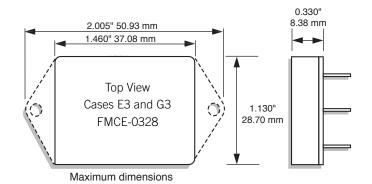


#### FMCE-0328™ EMI FILTER—3 AMPS

- Attenuation to 60 dB at 500 kHz, typical
- Operating temperature -55° to +125°C
- Nominal 28 volt input, -0.5 to 50 volts operation
- Transient rating -0.5 to 80 volts for 1 second
- Up to 3 amps throughput current over the full input voltage range of -0.5 to 50 volts
- Compliant to
  - MIL-STD-461C CE03
  - MIL-STD-461D, E and F CE102
  - MIL-STD-461C CS01
  - MIL-STD-461D, E and F CS101

The FMCE-0328™ EMI filter is a drop-in replacement for the FMH-461 and has a higher current rating. At 50 volts input (high line), the filter provides 150 watts of throughput power. Available with Standard, ES or 883 (Class H-QML), Quality Assurance screening. See Table 1 and Table 2. For the most current specifications refer to the FMCE-0328 datasheet at www.interpoint.com/F12.

MODEL	INPUT (V)	MAXIMUM CURRENT (A)	MINIMUM ATTENUATION	COMPATIBLE CONVERTERS
FMCE-0328	-0.5 to 50	3	50 dB @ 500 kHz	MHV, MHF+, MSA, MGA, HSH, MCH, MGH

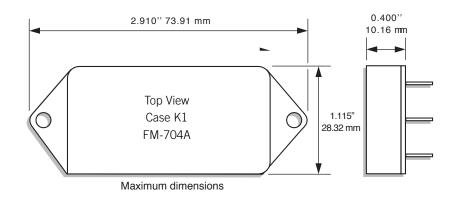


#### FM-704ATM EMI FILTER—40 WATT

- Active transient suppression
- Undervoltage lockout
- Operating temperature -55° to +125°C
- Nominal 28 volt input, 16 to 40 volts operation
- Inhibit function
- Compliant to MIL-STD-461C CE-03
- Compatible with MIL-STD-704 A-E 28 volt power bus

The FM-704A protection module protects Interpoint high frequency converters against MIL-STD-1275A and MIL-STD-704A surges and MIL-STD-461 CS06 spikes. Its filter element brings MHF+, MSA, MCH and MHV converters within MIL-STD-461's CE03 noise limits. Up to 40 watts throughput from –55 to +125°C. Available with Standard, ES or 883 (Class H-QML), Quality Assurance screening. See Table 1 and Table 2. For the most current specifications refer to the FM-704A datasheet at www.interpoint.com/FØ3.

MODEL	INPUT (V)	MAXIMUM CURRENT (A)	MINIMUM ATTENUATION	SPIKE LIMIT	SURGE LIMIT
FM-704A	16 to 40	2.50 @ 16 Vin 1.00 @ 40 Vin	60 dB @500 kHz	400 V, 0.5 $\Omega$ impedance	$100$ V, $0.5~\Omega$ impedance



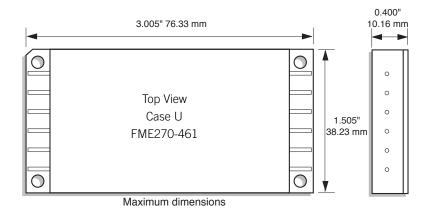
#### FME270-461™ EMI FILTERS—1.5 AMP

- Input voltage 270 volts
- Attenuation 50 dB at 500 kHz, typical
- Operating temperature -55° to +125°C
- Nominal 270 volt input, 0 to 400 volts operation
- Up to 1.5 amps throughput current
- Compliant to MIL-STD-461C CE-03
- Compatible with the MHP270 converters

The FME270-461 filters will bring Interpoint high frequency power supplies into compliance with MIL-STD-461's CE03 limits for reflected ripple current. FME270 models are available in a flanged, side-leaded package (Case U). Operating temperature is –55 to +125°C.

FME270-461 filters are available with Standard, ES or 883 (Class H-QML), Quality Assurance screening. See Table 1 and Table 2. For the most current specifications refer to the MHP270 datasheet at www.interpoint.com/FØ5.

MODEL	INPUT (V)	MAXIMUM CURRENT (A)	MINIMUM ATTENUATION	COMPATIBLE CONVERTERS
FME270-461	0 to 400	1.50	40 dB @ 500 kHz	MHP270

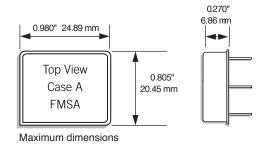


#### FMSA SERIES™ EMI FILTER—0.8 AMPS

- Small footprint, 0.79 in<sup>2</sup> (5.1 cm<sup>2</sup>)
- Attenuation 55 dB at 500 kHz
- Operating temperature -55° to +125°C
- Nominal 28 volt input, 0 to 50 volts operation
- Up to 0.8 amp throughput current
- Compatible with MIL-STD-704 A-E 28 volt power bus
- Compliant to MIL-STD-461C CE-03

The FMSA has been designed as a companion for our MSA and MCH converters. It can be used with multiple converters up to the rated current. The filter weighs 10.3 grams and is only 0.27 inches high. Available with Standard, ES or 883 (Class H-QML), Quality Assurance screening. See Table 1 and Table 2. For the most current specifications refer to the FMSA datasheet at www.interpoint.com/FØ7.

MODEL	INPUT (V)	MAXIMUM CURRENT (A)	MINIMUM ATTENUATION	COMPATIBLE CONVERTERS
FMSA-461	0 to 50	0.80	55 dB @ 500 kHz	MSA, HSH, MCH



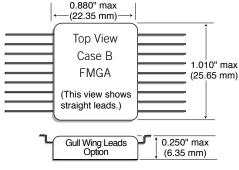
#### FMGA SERIES™ EMI FILTER—0.8 AMPS

- Surface mount package, 0.89 in<sup>2</sup> (5.7 cm<sup>2</sup>)
- Attenuation 55 dB at 500 kHz
- Operating temperature -55° to +125°C
- Nominal 28 volt input, 0 to 50 volts operation
- Up to 0.8 amps throughput current
- Compatible with MIL-STD-704 A-E 28 volt power bus
- Compliant to MIL-STD-461C CE-03

Our surface mount FMGA-461™ EMI filter has been designed to work with our surface mount MGA and MGH Series dc-dc converters. Multiple MGA or MGH Series converters can be operated from a single FMGA filter provided the total power/current line current does not exceed the filter's maximum rating. The FMGA filter will reduce the converter's power line reflected ripple current to within the limit of MIL-STD-461C, Method CEO3. The filter uses only ceramic capacitors for reliable high-temperature operation.

It weighs 10.3 grams and is only 0.25 inches high. Available with Standard, ES or 883 (Class H-QML), Quality Assurance screening. See Table 1 and Table 2. For the most current specifications refer to the FMH datasheet at www.interpoint.com/FØ8.

MODEL	INPUT (V)	MAXIMUM CURRENT (A)	MINIMUM ATTENUATION	COMPATIBLE CONVERTERS
FMGA-461	0 to 50	0.8	55 dB @ 500 kHz 50 dB @ 5 MHz	MGA. MGH



Maximum dimensions

## **Quality Assurance Screening**

Table is for reference only. See individual Series' datasheets for specific screening.

## ELEMENT EVALUATION 1 HIGH RELIABILITY /883 (CLASS H)

	QML CLASS H /883	
COMPONENT-LEVEL TEST PERFORMED	M/S 2	P 3
Element Electrical		•
Visual		
Internal Visual		
Final Electrical		•
Wire Bond Evaluation	•	

#### Notes

- 1. Element evaluation does not apply to standard and /ES product.
- 2. M/S = Active components (microcircuit and semiconductor die).
- P = Passive components, Class H element evaluation. Not applicable to standard and /ES element evaluation.

TABLE 1: ELEMENT EVALUATION - HIGH RELIABILITY

## **Quality Assurance Screening**

Table is for reference only. See individual Series' datasheets for specific screening.

# ENVIRONMENTAL SCREENING HIGH RELIABILITY STANDARD, /ES AND /883 (CLASS H)

	NON-QML <sup>1</sup>		QML <sup>2</sup>
TEST PERFORMED	STANDARD	/ES	CLASS H /883
Pre-cap Inspection, Method 2017, 2032			
Temperature Cycle (10 times)			
Method 1010, Cond. C, -65°C to +150°C, ambient			•
Method 1010, Cond. B, -55°C to +125°C, ambient			
Constant Acceleration			
Method 2001, 3000 g			•
Method 2001, 500 g			
PIND, Test Method 2020, Cond. A			■ 3
Burn-in Method 1015, +125°C case, typical <sup>4</sup>			
96 hours		•	
160 hours			
Final Electrical Test, MIL-PRF-38534, Group A,			
Subgroups 1 through 6, -55°C, +25°C, +125°C case			•
Subgroups 1 and 4, +25°C case			
Hermeticity Test			
Gross Leak, Cond. C <sub>1</sub> , fluorocarbon		•	•
Fine Leak, Cond. A <sub>2</sub> , helium		•	
Gross Leak, Dip			
Final visual inspection, Method 2009		-	•

Test methods are referenced to MIL-STD-883 as determined by MIL-PRF-38534.

#### Notes

- 1. Standard and ES are non-QML products and may not meet all of the requirements of MIL-PRF-38534.
- 2. All processes are QML qualified and performed by certified operators.
- 3. Not required by DLA but performed to assure product quality.
- 4. Burn-in temperature designed to bring the case temperature to +125°C minimum. Burn-in is a powered test

TABLE 2: ENVIRONMENTAL SCREENING - HIGH RELIABILITY

## **Quality Assurance Screening**

Table is for reference only. See individual Series' datasheets for specific screening.

## ENVIRONMENTAL SCREENING STANDARD AND /ES, NON-QML<sup>1</sup>

TEST PERFORMED	STANDARD	/ES
Pre-cap Inspection Method 2017, 2032	-	•
Temperature Cycle (10 times) Method 1010, Cond. B, -55°C to +125°C, ambient		
Constant Acceleration Method 2001, 500 g		
Burn-in Method 1015 <sup>2</sup>		
96 hours		•
Final Electrical Test MIL-PRF-38534, Group A Subgroups 1 and 4: +25°C case	•	
Hermeticity Test		
Gross Leak, Cond. C <sub>1</sub> , fluorocarbon		•
Fine Leak, Cond. A <sub>2</sub> , helium		
Gross Leak, Dip		
Final visual inspection Method 2009	-	

Test methods are referenced to MIL-STD-883 as determined by MIL-PRF-38534.

#### Notes

- 1. Standard and /ES, non-QML products, may not meet all of the requirements of MIL-PRF-38534.
- 2. Burn-in temperature designed to bring the case temperature to the maximum case temperature of the product. Refer to the specific product information for the maximum case temperature. Burn-in is a powered test.

TABLE 3: ENVIRONMENTAL SCREENING - HIGH RELIABILITY - NON-QML

### Locations

## **Redmond Operations**

#### Interpoint brand

All space products are built in Redmond

Redmond, Washington, USA Facility: 81,000 square feet

Founded: 1969

#### **Quality Certifications**

- SO 9001:2008/AS9100-B
- Defense Logistics Agency's (DLA, formerly DSCC)
   MIL-PRF-38534 Qualified Manufacturers List (QML)
- NASA's Preferred Parts List (PPL)
- Products qualified to Class H and Class K, QML

Our Redmond facility was one of the first manufacturers to certify to class K, QML, per MIL-PRF-38534 and to qualify a Class K, QML, hybrid dc-dc converter to a Standard Microcircuit Drawing. This followed in the tradition of being one of the first manufacturers to certify to Class H per MIL-STD-1772.

Our dc-dc converters and EMI filters are well known for their reliable performance in military/aerospace applications and in the far reaches of space.



Redmond, Washington, USA

10301 Willows Road NE Redmond, Washington 98052

Tel: +1 425-882-3100

Fax: +1 425-882-1990

Email: power@crane-eg.com

URL: www.craneae.com/interpoint

## **Kaohsiung Operations**

Kaohsiung, Taiwan

Facility: 20,000 square feet

Founded: 1983

#### **Quality Certifications**

- SO 9001:2008/AS9100-B
- Defense Logistics Agency's (DLA, formerly DSCC)
   MIL-PRF-38534 Qualified Manufacturers List (QML)s
- Products qualified to Class H, QML



Kaohsiung, Taiwan

## **Quality Systems and Certifications**

### Quality Systems Overview-Redmond and Kaohsiung

- The quality management system of Crane Electronics, Inc., Redmond and Kaohsiung, has been certified to ISO 9001 and AS9100C, file numbers 1623564 and 1623567. The quality management system of Crane Electronics, Inc., in Saint Gratien, France and Yately, UK has been certified to ISO 9001, file numbers 1623563 and 1623562. The quality management system is certified by QMI-SAI Global. Visit www.qmi-saiglobal.com for more information. Our certification is listed at www.qmi-saiglobal.com/qmi\_companies. We are listed under Crane Electronics, Inc. (Redmond and Kaohsiung) and Interpoint (France and UK).
- Our Redmond and Kaohsiung facilities are on the Defense Logistics Agency's (DLA) Qualified Manufacturers List (QML) of hybrid microcircuits with products compliant up to Class H (Redmond and Kaohsiung) and Class K (Redmond) of MIL-PRF-38534. Our manufacturing facilities are audited by a US government organization with customer participation.
- Standard Microcircuit Drawings (SMD) of our dc-dc converters are available to Class H and K of MIL-PRF-38534. DLA Drawing EMI filters are available to Class H and K of MIL-PRF-38534. The government documents may be viewed at http://www.landandmaritime.dla.mil/programs/smcr/
- Components and materials used in product assembly are purchased against published revision controlled source control drawings (SCD). Characteristics and allowed suppliers are controlled by specific SCD. A system is in place to review components and materials prior to stocking. Instruments such as the X-ray fluorescence (XRF) are used to ensure that supplier certifications accurately describe the material. Our high reliability QML products comply with MIL-PRF-38534 specifications, which do not allow the use of pure tin. Our other products may have pure tin. Refer to our "Lead and Other RoHS Materials" letter for more information. www.interpoint.com/011.
- Documented revision controlled procedures and work instructions are in use for all operations that affect quality.
- Radiation hardness assurance (RHA) levels available referenced to MIL-PRF-38534. Our Redmond facility has a DLA approved RHA plan for Interpoint power products. Our SMD products with RHA "P." "L", "R" and "H" level meet DLA RHA requirements.
- Travelers are used to sequence and control operations at in-process, final and special inspection situations.
- Quality documents are specifically identified and retained as specified in our document control procedure. The standard retention period for critical documents is 15 years.
- Quality manual QA-040 (www.interpoint.com/012) is the controlling document for the quality system.
- Personnel performing quality functions are given the responsibility, authority and organizational freedom to identify and evaluate quality concerns as well as to initiate corrective action.
- Contracts are reviewed to identify and make timely provisions for special or unusual circumstances.
- As a minimum, self audits of the quality system are completed annually.



AS 9100 QMI-SAI Global 1623564

1623565





## **Quality Systems and Certifications**

### Certifications, Qualifications and Standards-Redmond and Kaohsiung

ANSI/ESD S20.20—Electrostatic Discharge Control Program. We use a multi-level ESD damage
prevention approach including operator training, continuously monitoring wrist grounding-straps,
static dissipative smocks for personnel, static dissipative work surfaces and floors, air ionizers at work
stations and faraday cages for parts movement.



- ANSI/IPC-A-600—Acceptability of Printed Boards
- ANSI/IPC-A-610—Acceptability of Electronic Assemblies. The Redmond facility has IPC-610 certified operators.
- ANSI-Z540—Calibration Laboratories and Measuring and Test Equipment—General Requirements
- ASQC-Z1.4—Procedures, Sampling and Tables for Inspection by Attributes
- ISO 9001:2008/AS9100C—Quality Systems. Model for quality assurance in design, development, production, installation, and servicing. Redmond and Kaohsiung facilities are registered with QMI-SAI Global for ISO 9001:2008/AS9100C.
- ISO 14644—Cleanrooms and Controlled Environments. Particle count monitoring, laminar flow benches and contamination preventing smocks for personnel all contribute to maintaining the required levels of cleanliness.
- MIL-STD-883—Test Method Standard for Microcircuits
- MIL-PRF-38534—Hybrid Microcircuits, General Specifications for
- Quality Certification—Employees who work with products are individually certified in the required skills. Training and certification are documented and records are maintained. Inspectors are tested for color vision and visual acuity.
- QML-38534—Qualified Manufacturer's List of Products Qualified under Performance Specification MIL-PRF-38534 Hybrid Microcircuits, General Requirements for
- Restriction of Hazardous Substances (RoHS), Waste Electrical and Electronic Equipment (WEEE) and Registration, Evaluation, and Authorization of Chemicals (REACh) are addressed in "Lead and Other RoHS Materials" available at www.interpoint.com/011

### Some of the major programs which use our products:

#### Aircraft - Commercial

Airbus A319 - A380

AC311

An-148-100B

An-158

ARJ21

Boeing 737 through 787

Bombardier Canadian Regional Jet - CRJ

Bombardier Q Series

C919 - China

MA 6000 - China

Tu-204SM

#### Aircraft – Military/Defense

AH-64 Apache Target Acquisition

Display – TADS

B-2 Stealth Bomber

B-52 Stratofortress

E-2C Hawkeye

Eurofighter Defensive Aids

Sub System - DASS

Eurofighter European Collaborative

Radar – ECR90

Eurofighter fuel measuring system

Eurofighter Oil Debris Monitoring - ODM

Eurofighter On-Board Oxygen

Generation System - OBOGS

Eurofighter Stick Sensor and

Interface Control Assembly - SSICA

**Eurofighter Transmitter Receiver** 

F/A-18 Hornet

F-15 Eagle

F-16 Fighting Falcon

F-16 Fighting Falcon Integrated

Multi-Platform Launch

Controller – IMPLC

F-18 Integrated Defensive Electronic

Countermeasures - IDECM

F-2 Attack Fighter

F-22 Raptor

F-35 Joint Strike Fighter

GRIPEN

Dhruv Advanced Light Helicopter - ALH

Kawaski OH-1 Helicopter

Kiowa OH-58 Helicopter

Jaguar Helicopter

Joint Strike Fighter - JSF

**K8** Trainer

Light Combat Aircraft

LCH

LUH

Lynx Helicopters

NH90 Helicopters

Rafale Fighter

Tigre Helicopter

**UH60JA** Helicopter

V-22 Osprey

#### Commercial/Industrial

Gravimeter GT-1A

Oil and gas pipeline monitoring

Oil platform system controls

Oil Rig down hole instrumentation

#### **Electronic Warfare**

AEGIS Radar DDG-51 Arleigh Burke

AN/AAR-58 Common

Missile Warning - CMW

AN/ARC-164 Radio

Directional Infrared

Counter Measure - DIRCM

Girafe Agile Multi Beam Radar

Identification Friend-or-Foe - IFF

Light Airborne Multipurpose

System Mulitmode Radar - LAMPS

Multifunctional Information

Distribution System - MIDS

Seer Radar Warning Receiver - RWR

Ocean Master

Navy Multiband Terminal – NMT

#### **Land Systems**

K1 Self Propelled Howitzer, Serbia

K9 Self Propelled Howitzer, S Korea

Light Armored Vehicle - LAV, Stryker

Leclerc Tank

Leopard Tank

Veicolo blindato medio

VBM [medium armored vehicle]

Challenger Tank

M1A1 Abrams Tank

Multiple Launch Rocket System - MLRS

Pz 2000 Self Propelled Howitzer, Germany

#### Missiles

Patriot Advanced Medium-Range,

Air-to-Air Missile - AMRAAM

Anti-Submarine ROCket - ASROC

Bamse Automatic

Command-to-Line-Of-Sight – ACLOS

Evolved Seasparrow Missile - ESSM InfraRed Imaging System,

Tail/Thrust Vector controlled - IRIS-T

Joint Air-to-Surface

Standoff Missile – JASSM

Joint Strike Missile - JSM

Mobile Surface-to-Air-Missile - MSAM

Nag - India

Patriot Advanced Capability III - PAC

Standard Missile II, III and 6

Taurus

Tien Chien-II - TC

Terminal High Altitude

Area Defense - THAAD

Tomahawk

Trident Class Fleet Ballistic

Missile Submarine

Vertical Launch Antisubmarine – VLA

#### **Unmanned Aerial Vehicle**

Airborne Low Frequency Sonar – ALFS

RQ-4A Global Hawk

Hermes UAV

Predator

Sperwar

Tactical Automatic Landing System

- TALS

U-2

Unmanned Combat Aerial Vehicle X-45

Unmanned Aerial Vehicle X-47 – UAV

Watchkeeper

Power Solutions – Interpoint® Products 10301 Willows Road NE, Redmond, WA 98052 +1 425-882-3100 • power@crane-eg.com www.craneae.com/interpoint

